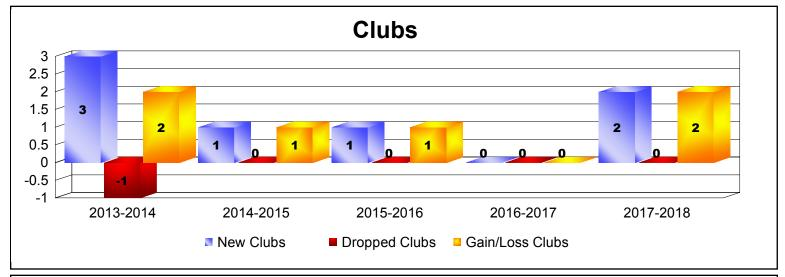
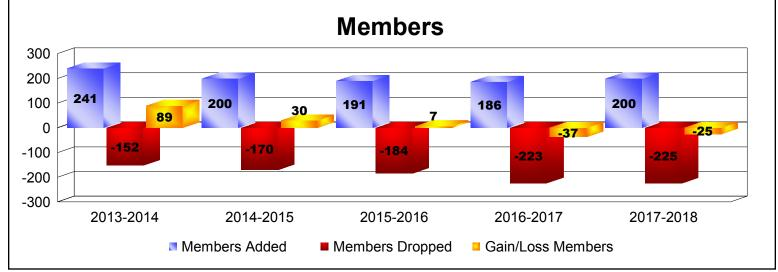
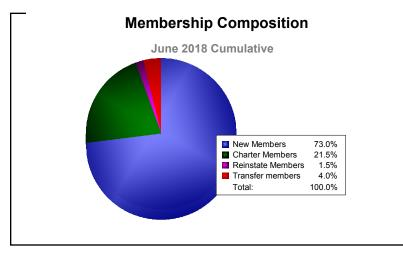
District 111 N

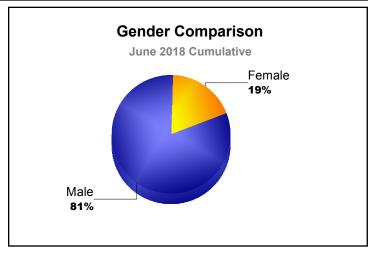
As of June 2018 Cumulative

Year	New Clubs	Dropped Clubs	Gain/ Loss Clubs	New Members	Charter Members	Reinstate Members	Transfer Members	Total Member Added	Total Members Dropped	Gain/ Loss Members
2013-2014	3	-1	2	159	64	1	17	241	-152	89
2014-2015	1	0	1	162	25	1	12	200	-170	30
2015-2016	1	0	1	145	25	7	14	191	-184	7
2016-2017	0	0	0	162	0	4	20	186	-223	-37
2017-2018	2	0	2	146	43	3	8	200	-225	-25
Average	1	0	1	155	31	3	14	204	-191	13









MBR0065 Page 1 of 1 8/27/2018 9:22:36AM